

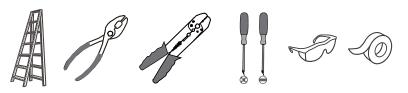
### INSTALLATION GUIDE FOR DNB1616BN and DNB1616MBK

## 

Please read and understand this entire manual before attempting to assemble, install or operate the product.

#### WARNING

- RISK OF ELECTRIC SHOCK Before beginning installation, turn off electricity at the circuit breaker box or the main fuse box.
  CAUTION
- For your safety, read instructions completely before beginning installation.
- If in doubt about electrical installation, consult a licensed electrician.
- TOOLS REQUIRED



#### Ratings 120Vac, 60Hz Model No. Wattage DNB1616BN 26W DNB1616MBK 26W

#### **CARE AND MAINTENANCE**

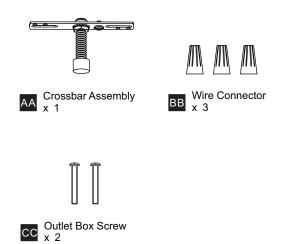
• Wipe clean using soft, dry cloth or static duster. Always avoid using harsh chemicals and abrasives to clean fixture as they may damage the finish.

If you need further assistance call Quoizel Customer Care at 1-800-645-3184 (9:00am - 5:00pm EST), or visit us on-line at www.quoizel.com.

#### **PACKAGE CONTENTS**

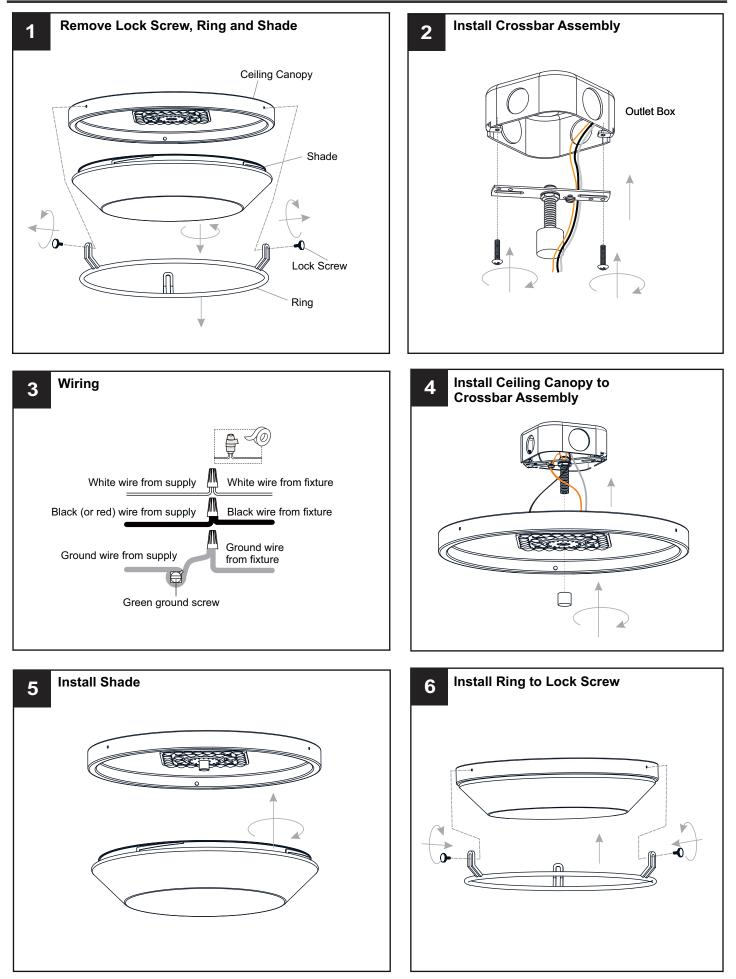
# Fixture Body x1

#### **MOUNTING HARDWARE**



Released Date: 2023-02-22

#### INSTALLATION



Your installation is now complete! Restore electricity and save this sheet for future reference.